Registry Status Report MAY

Submission of Cultural Inventory (CI) and registration of cultural property per RA 11961, RA 4846, and other relevant laws/issuances.

Cultural Agency

National Government Agency and other instrumentality

Public and Private Educational Institution

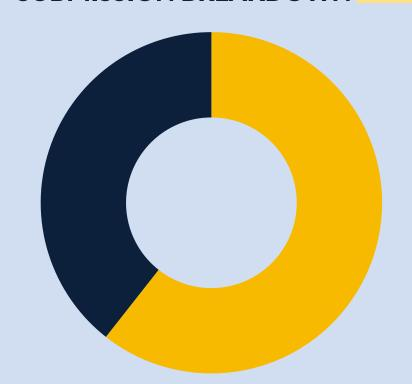
Local Government Unit (city, municipal, and provincial governments)

SUBMISSION RECORD

Cumulative (2017-2024) (2024) (2024) (2024)

LGU 2024 ANNUAL SUBMISSION BREAKDOWN

LGUs submit local cultural inventories (LCIs) by virtue of existing relevant laws and DILG-NCCA Joint Memorandum Circular 2021-001.



226

No. of Compliant Submissions

102

No. of Noncompliant Submissions

SUBMISSION RATE PER REGION (Cumulative)

15/17	NCR
62/83	CAR
60/12	BARMM
126/12	REGION I
90/98	REGION II
123/13	REGION III

1,265

l	
15/17 (88%)	REGION IV-
62/83 (75%)	REGION IV-
60/125 (48%)	REGION
126/129 (98%)	REGION
90/98 (92%)	REGION V
123/137 (90%)	REGION V

146/147 (99%)	REGION IX	51/75 (68%)*
48/78 (62%)	REGION X	83/97 (86%)*
61/120 (51%)	REGION XI	44/54 (81%)*
84/139 (60%)	REGION XII	42/54 (78%)*
62/136 (46%)*	REGION XIII	52/78 (69%)
88/149 (59%)*	* Submissions increased	d based on previous report.

Scan to visit page:

NO. OF CULTURAL PROPERTIES IN THE PUBLIC DATABASE

The following numbers represent the cultural properties in the Registry which are accessible to the public through the online portal.

10,837

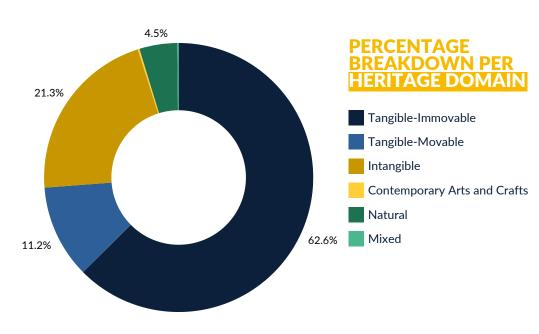
New

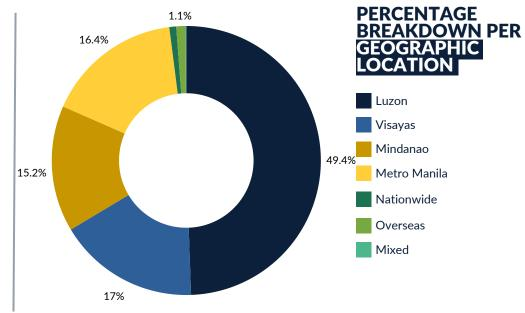
4

Updated

15

Unpublished





Scan to visit page:

NO. OF CULTURAL PROPERTIES
IN MAPAMANA
The Web Mapping Database

8,569

